

NATIONAL NUCLEAR LABORATORY VISITOR INFORMATION

CHADWICK HOUSE



VISITOR INFORMATIONCHADWICK HOUSE



IDENTIFICATION REQUIREMENTS

All visitors MUST bring photo identification with them on every day they are visiting Chadwick House. The following are acceptable:

British Nationals

- A valid 10 year passport
- · Current UK photo driving licence

Non-British Nationals

Valid passport

Access to NNL Chadwick House WILL NOT be granted under any circumstances without the correct photo ID.

Please contact NNL Chadwick House Reception (01925) 933744 if you have any queries.

OTHER USEFUL INFORMATION

All NNL visitors must report to the NNL Reception on arrival at Chadwick House.

Visitors must:

- · Sign the Visit book
- Wear their pass at all times
- Be escorted at all times within the building by an NNL employee
- Return the pass to NNL Reception on departure


Your escort is responsible for ensuring your safety and security during your visit and will be able to answer any questions you may have regarding your visit.

Cameras and recording equipment

Cameras and recording equipment are, under certain circumstances, allowed into the NNL suite but appropriate authorisation and permits must be in place prior to the visit taking place. Contact NNL Chadwick House Reception on (01925) 933744 for further information.

Mobile phones and Smartphones

These are allowed onto the site but the camera function must not be used without a permit.



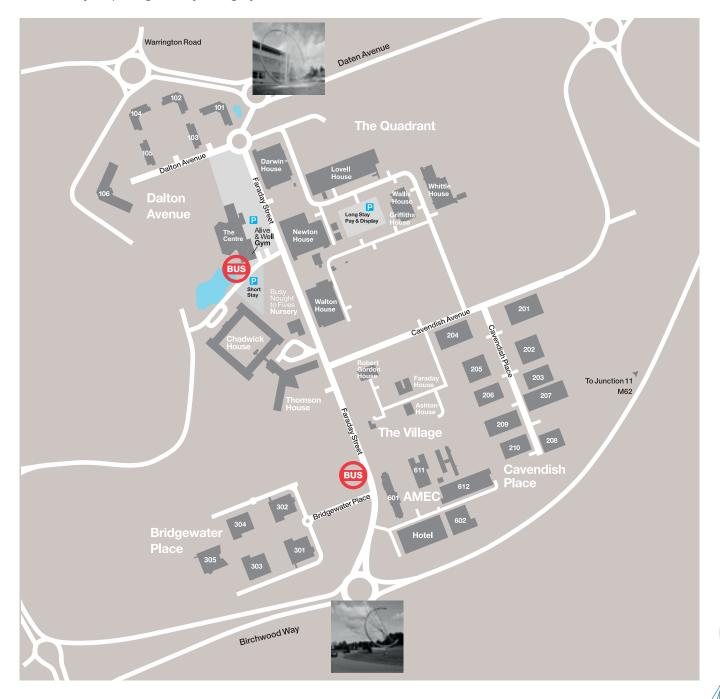




PARKING FOR VISITORS

Parking is limited on the Birchwood Park site. If you park in the long stay car park, do not take a ticket and register your car at the main reception on the ground floor of Chadwick House, NNL will cover the cost. If you wish to park on the short stay car park you will need to pay for your own parking. The map below shows the location of various car parks in relation to Chadwick House.

Please park safely and courteously as there is an external company that monitors the parking on site and they will issue parking tickets to anyone parking unsafely or illegally.



VISITOR INFORMATION CHADWICK HOUSE



DIRECTIONS

5th Floor, Chadwick House, Birchwood Park, Warrington, WA3 6AE

By Car

Travelling From East Or West

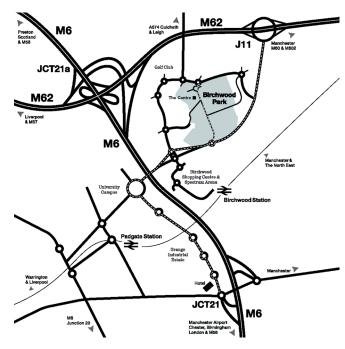
Leave the M62 at Junction 11. From the roundabout follow the signs for Birchwood A574. Continue along the dual carriageway for approx one mile. On approaching the traffic lights, carry straight on across onto Birchwood Way continue for approx 0.6 miles to the next roundabout (The Birchwood Park Roundabout) turning right onto Faraday Street, you have now entered Birchwood Park.

Travelling from the South

Leave the M6 at Junction 21. From the sliproad carry straight on across the roundabout onto Woolston Grange Avenue. Continue for approx 1.8 miles crossing four roundabouts. At the next roundabout (College Place) turn right onto Birchwood Way, continue for approx 0.9 miles to next roundabout (George Duckworth Island) carry straight on across, continue along Birchwood Way for approx 0.4 miles, at next roundabout (The Birchwood Park Roundabout) turn left onto Faraday Street. You have now entered Birchwood Park.

Travelling from the North

Exit M6 Southbound at Junction 21a, following signs for M62 – Manchester. Exit M62 at next exit (Junction 11). From the roundabout follow signs for Birchwood A574. Continue along the single carriageway for approx one mile. On approaching the traffic lights, carry straight on across onto Birchwood Way continue for approx 0.6 miles to the next roundabout (The Birchwood Park Roundabout) turning right onto Faraday Street, you have now entered Birchwood Park.



By train, bus, bike or foot

Warrington's Central and Bank Quay Stations connect
Birchwood to the rest of the UK with regular train services
from Virgin Trains and Central Trains running from
destinations such as Glasgow, Birmingham, North Wales
and London Euston. Birchwood Station has a regular service
from Manchester and Liverpool. There are regular buses
between Birchwood Park and the local area including:
Birchwood Station, Warrington Central Station and
Warrington Bank Quay Station for details visit
https://www.birchwoodpark.co.uk/location/

Birchwood Park is within cycling or walking distance of Birchwood Station and has a number of walking routes and cycle paths from the wider area should you wish to travel by bike or on foot.

For details visit

https://www.birchwoodpark.co.uk/location/